

CREDIT OPINION

19 December 2024

Update



RATINGS

Banque Federative du Credit Mutuel

Domicile	Strasbourg, France
Long Term CRR	Aa3
Туре	LT Counterparty Risk Rating - Fgn Curr
Outlook	Not Assigned
Long Term Debt	A1
Туре	Senior Unsecured - Fgn Curr
Outlook	Stable
Long Term Deposit	A1
Туре	LT Bank Deposits - Fgn Curr
Outlook	Stable

Please see the <u>ratings section</u> at the end of this report for more information. The ratings and outlook shown reflect information as of the publication date.

Contacts

Yana Ruvinskaya +33.1.5330.3393 Lead Ratings Associate yana.ruvinskaya@moodys.com

Olivier Panis +33.1.5330.5987 Associate Managing Director olivier.panis@moodys.com

CLIENT SERVICES

Americas 1-212-553-1653
Asia Pacific 852-3551-3077
Japan 81-3-5408-4100
EMEA 44-20-7772-5454

Banque Federative du Credit Mutuel

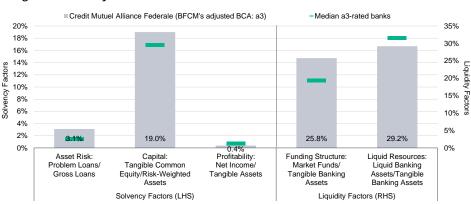
Update following sovereign rating action

Summary

Banque Federative du Credit Mutuel's (BFCM) a3 Baseline Credit Assessment (BCA) is based on our assessment of the standalone creditworthiness of Credit Mutuel Alliance Federale (CMAF). BFCM acts as the issuing vehicle and holding company for all the operating subsidiaries of the mutualist group CMAF, which is part of Groupe Credit Mutuel (GCM). The a3 BCA reflects CMAF's highly stable financial fundamentals and low risk profile, which stem from the group's strong retail bancassurance franchise and commercial banking business, predominantly based on a large branch network in France.

BFCM's deposit and senior unsecured debt ratings of A1, with stable outlook, reflect the bank's Adjusted BCA of a3, based on GCM's standalone credit profile and the very low loss given failure under our Advanced Loss Given Failure (LGF) analysis at the level of GCM, which results in two notches of uplift.

Exhibit 1
Rating Scorecard - Key financial ratios



Source: Moody's Ratings

Credit strengths

- » Strong bancassurance network, especially in France, presenting a low risk profile.
- » Strong capital and retained earnings aid the bank's ability to withstand shocks.
- » The funding structure and comfortable liquidity mitigate the impact of significant reliance on wholesale funding.

Credit challenges

- » High prices and interest rates, and low economic growth will hurt customers' creditworthiness.
- » Residential mortgage loans in France, which is the bank's core business, have low margins.

Outlook

The outlook on BFCM's A1 long-term deposit and senior unsecured debt ratings is stable, reflecting our view that the bank will be able to maintain its strong financial performance and metrics close to the current levels over a 12-18-month horizon despite the subdued economic conditions in France and Europe.

Further, the negative effect of a decrease of its intrinsic creditworthiness as expressed through our BCA or higher loss-given-failure on the bank's long-term deposits and senior unsecured debt ratings, could at least be partly offset by a recovery of a one-notch government support uplift, which was previously incorporated in those ratings.

Factors that could lead to an upgrade

An upgrade of BFCM's A1 long-term deposit and senior unsecured debt ratings could occur if GCM's solvency and liquidity were to improve further leading to a higher Adjusted BCA.

An upgrade of the <u>Government of France</u>'s rating (Aa3 stable) could also result in an upgrade of BFCM deposit and senior unsecured ratings through a one-notch government support uplift.

Factors that could lead to a downgrade

The ratings of BFCM's long-term deposits, senior unsecured debt and junior senior unsecured debt (also referred to as senior non-preferred) could be downgraded if there is deterioration in the standalone financial strength of GCM, resulting in lower Adjusted BCAs. This could happen in the event of a significant weakening in GCM's underlying profitability, mainly as a result of worsening asset quality or further significant deterioration in its net interest margin; a significant weakening in GCM's capitalisation, for example, following major acquisitions; adverse changes in its liquidity or funding profile; or a significant weakening of the operating environment in France.

A downgrade could also stem from lower subordinated debt, resulting in a higher loss given failure.

However, the negative effect of a decrease in the BCA or higher loss-given-failure on the bank's long-term deposit and senior unsecured debt ratings could at least be partly offset by a recovery of a one-notch government support uplift, which was previously incorporated in those ratings.

This publication does not announce a credit rating action. For any credit ratings referenced in this publication, please see the issuer/deal page on https://ratings.moodys.com for the most updated credit rating action information and rating history.

Key indicators

Exhibit 2
Credit Mutuel Alliance Federale (Consolidated Financials) [1]

	06-24 ²	12-23 ²	12-22 ²	12-21 ²	12-20 ²	CAGR/Avg. ³
Total Assets (EUR Million)	912,597.5	905,332.0	873,391.0	838,335.0	790,425.0	4.24
Total Assets (USD Million)	978,080.0	1,000,079.5	932,124.1	949,922.4	967,129.2	0.34
Tangible Common Equity (EUR Million)	58,890.0	57,093.0	53,533.0	44,862.0	40,292.0	11.5 ⁴
Tangible Common Equity (USD Million)	63,115.6	63,068.1	57,132.9	50,833.4	49,299.5	7.3 ⁴
Problem Loans / Gross Loans (%)	3.1	2.9	2.6	2.6	2.9	2.85
Tangible Common Equity / Risk Weighted Assets (%)	19.0	19.0	19.1	18.3	17.2	18.5 ⁶
Problem Loans / (Tangible Common Equity + Loan Loss Reserve) (%)	23.5	22.5	20.9	21.7	25.0	22.7 ⁵
Net Interest Margin (%)	1.0	1.0	0.9	0.9	0.9	0.95
PPI / Average RWA (%)	2.3	2.4	2.7	2.8	2.3	2.5 ⁶
Net Income / Tangible Assets (%)	0.4	0.5	0.5	0.5	0.3	0.55
Cost / Income Ratio (%)	57.2	56.8	55.1	57.4	62.2	57.7 ⁵
Market Funds / Tangible Banking Assets (%)	25.7	25.8	27.3	27.4	25.9	26.4 ⁵
Liquid Banking Assets / Tangible Banking Assets (%)	29.5	29.2	29.8	32.9	32.4	30.7 ⁵
Gross Loans / Due to Customers (%)	111.3	110.1	111.7	106.5	104.7	108.9 ⁵

^[-] Further to the publication of our revised methodology in July 2021, only ratios from annual 2020 onwards included in this report reflect the change in analytical treatment of the "high-trigger" Additional Tier 1 instruments. [1] All figures and ratios are adjusted using Moody's standard adjustments. [2] Basel III - fully loaded or transitional phase-in; IFRS. [3] May include rounding differences because of the scale of reported amounts. [4] Compound annual growth rate (%) based on the periods for the latest accounting regime. [5] Simple average of periods for the latest accounting regime. [6] Simple average of Basel III periods.

Sources: Moody's Ratings and company filings

Profile

Banque Federative du Credit Mutuel (BFCM) is owned by 14 regional federations (out of the 18 federations that make up the entire Groupe Credit Mutuel) and their affiliated local banks. These 14 regional federations, together with BFCM and Credit Industriel et Commercial (CIC, A1/A1 stable, baa1¹), make up Credit Mutuel Alliance Federale (CMAF) (the largest subgroup within the wider GCM), which accounted for around 80% of GCM's consolidated total assets as of December 2023. Two federations, Maine Anjou and Ocean, remain independent, while two other federations, namely Bretagne and Sud Ouest, are jointly operating under the umbrella of Credit Mutuel Arkea (CMA, A1/A1 stable, baa1).

Being fully integrated within CMAF, both strategically and operationally, BFCM fulfills a key role as CMAF's main issuing vehicle and, hence, an important liquidity provider to the group members. BFCM is also the holding company for CMAF's specialised subsidiaries such as Cofidis, Targobank and <u>Groupe des Assurances du Credit Mutuel</u> (GACM, A3 stable).

In May 2023, CMA reached an agreement with the Confédération Nationale du Crédit Mutuel (CNCM) and all other federations on amended bylaws, which, among other things, will preserve the strategic independence of all federations, which was deemed essential by CMA. As a result, CMA has abandoned its plan of separating from the group, which had involved numerous litigation cases over the last 10 years or so with the Confederation.

Please refer to <u>Groupe Credit Mutuel: Mutual support guarantee in a fragmented group drives our ratings approach</u>, for a more comprehensive analysis of GCM's structure and rating construction.

Detailed credit considerations

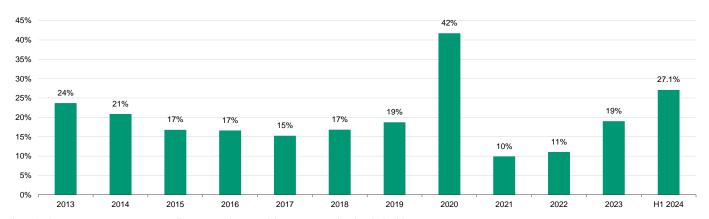
Low risk profile

As reflected in the assigned Asset Risk score of a3, CMAF has a low risk profile, characterised by its large exposures to the home loan market (around 51% of its loan book as of June 2024), which are predominantly domestic and secured (by physical property or a guarantee).

However, the bank's nonperforming loan ratio of 3.1% as of June 2024 is weaker than the EU average² (1.9% as of Q2 2024), whereas CMAF's IFRS Stage 2 loan ratio of 7.5% as of June 2024 was much lower than the EU average³ (9.3% as of Q2 2024) mainly because of the high proportion of low-risk housing loans.

CMAF's large exposure to residential mortgage loans balances higher credit risks from corporate (37% of outstanding loans as of June 2024) and consumer loans (11% of loans). We expect the bank's cost of risk to remain low (around 35 basis points [bps] of customer loans). In H1 2024, CMAF's cost of risk increased to 35 bps from 24 bps in H1 2023. The increase was primarily due to an increase in the number of defaults in retail banking and consumer finance, along with a rise in stage 2 loans. The subdued economic growth will keep pressure on asset quality. We forecast economic growth in France will slow down (GDP growth of 1.3% in 2024 and 0.8% in 2025 compared with 1.1% in 2023), with a stable unemployment ratio (7.5% in 2024 and 2025 compared with 7.3% in 2023⁴).

Exhibit 3
The recent uptick in the share of loan loss provisions can be attributed to increased pressure on pre-provision income Loan loss provisions / pre-provision income



The peak of provisioning in 2020 was essentially preventive because of the uncertainty related to the health crisis. Sources: Moody's Ratings and bank reports

A strong capital base and high profit retention

The Capital score of aa2 assigned to CMAF is driven by its high capital ratio, low leverage and track record of retained earnings (exceeding 90% on average). This consistent profit retention — made possible by its cooperative structure — has allowed the bank to steadily grow its capital base over time. Hence, capital is one of the main strengths of the bank.

Despite embarking on commercial expansion and implementing a policy to allocate 15% of net income to <u>societal dividends</u> starting from 2023, the bank is likely to maintain its strong capitalisation.

CMAF's Common Equity Tier 1 (CET1) capital ratio was 18.5% as of June 2024 versus a supervisory review and evaluation process (SREP) requirement of 8.9% for 2024⁵. Its Tier 1 leverage ratio was 7.3% as of June 2024. While all French bancassurers' risk-weighted capital ratios are somewhat boosted by the so-called Danish compromise⁶, CMAF's leverage, measured as Moody's-adjusted tangible common equity (TCE)/total assets⁷ (including insurance assets), was sound at 6.5% as of June 2024.

CMAF's capital adequacy is also bolstered by the issuance of cooperative shares, which are high-quality capital. Its cooperative shares of €8 billion accounted for 13% of total shareholders' equity as of June 2024. The return on these instruments, which qualify as core capital (CET1) under the capital requirements regulation, is capped by law at the average yield of the bonds issued by French private companies

plus a maximum of 2% that can be added at the bank's discretion. In addition, cooperative shareholders have historically reinvested a very high share of dividends into newly issued cooperative shares, further strengthening CMAF's capital base. This ability to retain most of the annual profit provides the bank with additional flexibility to shore up its capital base and makes it easier to absorb unexpected losses or adjust to further capital needs prompted by regulatory changes.

The minimum requirement for own funds and eligible liabilities (MREL) is set at the level of GCM on a consolidated basis. GCM's MREL requirements are currently as follows: 21.92% of risk-weighted assets (RWA; 15.36% of RWA for the subordinated MREL requirement) and 6.53% in terms of leverage ratio exposure (LRE). As of year-end 2023, GCM reported MREL ratios well above these requirements. GCM's subordinated MREL ratio, made up with own funds, and eligible subordinated and senior non-preferred liabilities, was 23.18% of RWA and 10.08% of LRE as of year-end 2023.

Low but resilient profitability because of large home loan exposure in France

Our ba1 Profitability score for BFCM reflects its low-risk and low-return credit profile. Moreover, it reflects its bancassurance model, which allows the cross-selling of diversified products to its clients. This will continue to support CMAF's earnings stability and help offset the margin pressure faced by French banks since July 2022 when the European Central Bank (ECB) started to increase interest rates. In 2023, fees and commissions, net insurance revenue and revenue from other activities accounted for a high 50% of the bank's net banking income.

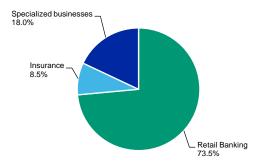
CMAF is predominantly focused on domestic retail banking, small and medium-sized enterprise (SME) banking, and insurance products in France. Including the network of CIC, a large subsidiary of BFCM, the group's geographical coverage is nationwide, with particularly high market shares, exceeding 30% in the east of France. The concentration in relatively low-risk sectors and the interest rate hedging strategies enable the group to deliver resilient and predictable earnings.

CMAF operates in the European consumer credit market (Targobank in Germany and Cofidis particularly in France, Spain, Portugal and Belgium), bringing geographical and business diversification to a portfolio historically focused on French residential loans. These high-margin activities have further improved CMAF's overall profitability in H1 2024.

CMAF is also one of the largest insurers in France through GACM, with 37.6 million life and non-life insurance contracts as of June 2024 (up 1.6% from year-end 2023). Insurance activities will remain key to the development of the group, both domestically and in Germany.

Exhibit 4

CMAF has some degree of business diversification



Sources: Moody's Ratings and bank reports

In the first half of 2024, CMAF reported a return on assets of 0.45%, which aligns closely with the performance of French banks but falls below the EU average of 0.74%.

CMAF's net interest margin, in line with that of many of its French peers, has not benefited from the successive hikes in the ECB's interest rates. This is mainly because home loans are almost exclusively at fixed rates in France and because the interest rate paid on time deposits is increasing. The remuneration of term deposits in France is largely a function of regulated savings rates. As of June

2024, time deposits made up more than half of CMAF's total deposits. The value of term deposits saw a significant rise, increasing by €70 billion (166%), while the total deposits grew €27 billion (6%) since June 2022.

The net interest margin also experienced pressure from a continued decrease in demand for credit since 2022.

In the first half of 2024, CMAF experienced a modest revenue growth of 3.4% compared to the same period in 2023. This growth was primarily driven by increase in insurance and corporate banking revenue, which rose by 9.3% and 13.1%, respectively. In contrast, retail banking revenue remained stable as the revenue growth in consumer finance (+6.6%) was offset by the revenue decline from the retail networks (-2.3%) on the back of low net interest margins and limited lending activities.

CMAF's operating expenses were up by 1.3% (and 6.2%, excluding the contribution to the Single Resolution Fund) in the first half of 2024. However, the cost-to-income ratio remained at 57% during the period. These metrics compare well with those of the bank's French peers (at 66% on average as of June 2024). In contrast, EU banks have reported a very positive operating leverage in recent quarters, improving their cost-to-income ratio to 53% as of June 2024 from 61% as of December 2022⁹.

Retail deposit and comfortable liquidity mitigate the impact of moderate reliance on wholesale funding

We assign a baa1 Funding Structure score to CMAF to reflect its broad and stable deposit base. Over the past two years, up to June 2024, CMAF's deposits grew by around 6%, while its loan portfolio expanded by about 8%, driving the loan to deposit ratio at 111%. In line with industry trends, the bank experienced an 11 percentage points increase in the proportion of time deposits and saving accounts, which now constitute 57% of its total deposit mix. Concurrently, there was a 19% reduction in sight deposits, attributable to rising interest rates.

In this context, wholesale funding will remain a significant funding source for CMAF over a 12-18-month horizon. As of June 2024, the total amount of market funding (including covered bonds) was €162 billion, of which 64% were medium- to long-term resources.

The impact of CMAF's reliance on market funding, which is confidence sensitive, is mitigated by the term structure of its debt, which minimises funding gaps (that is, shortfall in funding over assets needs) on all maturity buckets from three months to five years. CMAF had liquidity reserves of €166 billion as of June 2024, which are sufficient because they more than fully cover the wholesale debt maturing within 12 months.

CMAF reported a good liquidity coverage ratio (LCR) of 178% on average in the first half of 2024. The average high-quality liquid asset (HQLA) portfolio during the same period was high and amounted to €124 billion, 77% of which were deposits with the central banks (mainly the ECB).

The assigned Liquidity Resources score of baa1 captures a negative adjustment for ECB's financing and the share of regulated deposits that are not available for business because they are mandatorily centralised at Caisse des Depots et Consignations (Aa3/Aa3, stable).

ESG considerations

Banque Federative du Credit Mutuel's ESG credit impact score is CIS-2

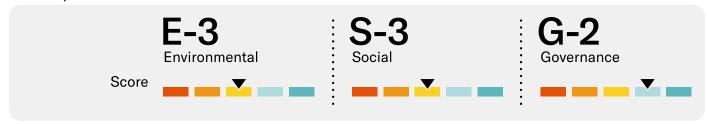
Exhibit 5
ESG credit impact score



Source: Moody's Ratings

Banque Federative du Credit Mutuel's CIS-2 reflects that ESG considerations are not material to the rating.

Exhibit 6
ESG issuer profile scores



Source: Moody's Ratings

Environmental

BFCM faces moderate environmental risks primarily because of its portfolio exposure to carbon transition risk as a diversified bank. In line with its peers, the bank is exposed to mounting business risks and stakeholder pressure to meet broader carbon transition goals. In response, BFCM is developing its climate risk and portfolio management capabilities, and is actively transitioning its lending portfolios to achieve carbon neutrality targets.

Social

BFCM faces moderate social risks mainly related to customer relations as well as to demographic and societal trends. The bank's developed policies and procedures mitigate conduct risk associated with the distribution of financial products such as regulatory and reputational risks, as well as exposure to litigation. Continued investments in technology and the bank's long track record of handling sensitive customer data, as well as appropriate culture and governance that ensure adherence to regulatory standards, help to manage high cyber and personal data risks. BFCM operates mainly in France, which faces challenges from adverse demographic trends affecting long-term economic growth prospects and impacting the demand for certain banking products. Product diversity as well as an ability to adapt to consumer preferences, regulatory changes and societal trends such as digitization are key to address these risks.

Governance

BFCM faces low governance risks. Its risk management policies and procedures are in line with industry practices and the bank has a proven track record of conservative financial policies and contained risk appetite. BFCM is part of the Credit Mutuel mutualist group (GCM), benefiting from the oversight of the group's central body Confederation Nationale du Credit Mutuel. As a mutualist group, GCM's structure has a multi-layered governance set-up, which entails governance and risk management challenges.

ESG Issuer Profile Scores and Credit Impact Scores for the rated entity/transaction are available on Moodys.com. In order to view the latest scores, please click here to go to the landing page for the entity/transaction on MDC and view the ESG Scores section.

Support and structural considerations

Affiliate support

We assign an Adjusted BCA of a3 to BFCM. This is based on the fact that BFCM's affiliation to CNCM was officially validated in September 2020. Therefore, BFCM falls under the legal scope of GCM's solidarity mechanisms. Besides, the bank is fully integrated within CMAF, both strategically and operationally. It also plays a critical role in the group's payment systems. Therefore, an adverse scenario affecting BFCM would likely be negative for CMAF's credit strength and, by extension, for GCM. We, therefore, take into account the affiliate-backed support for BFCM from GCM. However, this does not result in any rating uplift because BFCM's BCA is at the same level as our assessment of GCM's standalone creditworthiness.

Loss Given Failure (LGF) analysis

GCM and its operating entities in France are subject to the EU Bank Recovery and Resolution Directive (BRRD), which we consider an operational resolution regime. We assume that resolution, if any, would occur at the level of GCM once the said group has reached the point of non-viability. If financial difficulties occur at the level of BFCM, this would be addressed by GCM through affiliate support. Our LGF analysis is, therefore, based on GCM's consolidated liability structure.

Our analysis assumes our standard assumptions under our Advanced LGF.

Our Advanced LGF analysis indicates a very low loss given failure for deposits and senior unsecured debt, leading us to assign a two-notch uplift to the Adjusted BCA. This uplift comes from the loss absorption provided by the combination of substantial deposit volume and subordination.

Our Advanced LGF analysis indicates likely moderate loss severity for junior senior creditors in the event of the bank's failure, leading to a rating identical to the bank's Adjusted BCA of a3.

Government support considerations

In line with our approach in many other operational resolution regimes we assign an unchanged moderate probability of support to the long-term deposit, senior unsecured debt and issuer ratings, where applicable, of French banks we consider to be systemic and strategic, including GCM.

However, because of the proximity of BFCM's long-term deposit and senior unsecured debt ratings to the French sovereign debt rating, a moderate probability of government support does not result in any uplift.

For senior non-preferred, junior senior or other junior securities, potential government support is low and these ratings do not include any related uplift.

Methodology and scorecard

About Moody's Bank Scorecard

Our scorecard is designed to capture, express and explain in summary form our Rating Committee's judgement. When read in conjunction with our research, a fulsome presentation of our judgement is expressed. As a result, the output of our scorecard may materially differ from that suggested by raw data alone (though it has been calibrated to avoid the frequent need for strong divergence). The scorecard output and the individual scores are discussed in rating committees and may be adjusted up or down to reflect conditions specific to each rated entity.

Rating methodology and scorecard factors

Ex	hibit	7	

Rating Factors
MACRO FACTORS

WEIGHTED MACRO PROFILE STR	RONG +	100%						
FACTOR		ISTORIC RATIO	INITIAL SCORE	EXPECTED TREND	ASSIGNED SCO	DRE KEY DRIVER #1	KEY DRIVE	R #2
Solvency								
Asset Risk								
Problem Loans / Gross Loans		3.1%	a3	\leftrightarrow	a3	Expected trend		
Capital								
Tangible Common Equity / Risk Weighted Ass	ets	19.0%	aa2	\downarrow	aa2	Expected trend	Capital rete	ntion
(Basel III - fully loaded)								
Profitability								
Net Income / Tangible Assets		0.4%	ba1	\leftrightarrow	ba1	Earnings quality		
Combined Solvency Score			a2		a2			
Liquidity	'							
Funding Structure								
Market Funds / Tangible Banking Assets	7	25.8%	baa2	\leftrightarrow	baa1	Term structure		
Liquid Resources								
Liquid Banking Assets / Tangible Banking Asse	ets i	29.2%	a3	\downarrow	baa1	Asset encumbrance		
Combined Liquidity Score			baa1	•	baa1			
Financial Profile					a3			
Qualitative Adjustments					Adjustment			
Business Diversification					0	<u> </u>		
Opacity and Complexity					0			
Corporate Behavior					0			
Total Qualitative Adjustments					0			
Sovereign or Affiliate constraint					Aa3			
BCA Scorecard-indicated Outcome - Range					a2 - baa1			
Assigned BCA					a3			
Affiliate Support notching					-			
Adjusted BCA					a3			
BALANCE SHEET				SCOPE MILLION)	% IN-SCOPE	AT-FAILURE (EUR MILLION)	% AT-FAIL	URE
Other liabilities	,		21	1,984	22.9%	272,324	29.4%	
Deposits			59	1,571	63.9%	531,231	57.4%	
Preferred deposits			43	7,763	47.3%	415,874	44.9%	
Junior deposits			153	3,808	16.6%	115,356	12.5%	
Senior unsecured bank debt			65	5,937	7.1%	65,937	7.1%	
Junior senior unsecured bank debt			15	,874	1.7%	15,874	1.7%	
Dated subordinated bank debt			12	2,120	1.3% 12,120		1.3%	
Junior subordinated bank debt				22	0.0%			
Preference shares (bank)			3	316	0.1%			
Equity			27	7,783	3.0% 27,783		3.0%	
Total Tangible Banking Assets				6,107	100.0%	926,107	100.0%	
				WATERFALL	NOTCHING		ADDITIONAPRE	
VO	RUMENT LUME #ORE RDINATION	OITANIC		ORDINATION	-	ACTO NOTCHING LGF GUIDANCENOTCHING VS.	NOTCHING R G ASS	ESSMEI
						ADJUSTED BCA		
Counterparty Risk Rating 2	25.7%	25.7%	25.7%	25.7%	3 3		0	aa3
Counterparty Risk Assessment 2	5.7%	25.7%	25.7%	25.7%	3 3	3 3	0 a	a3 (cr)
Deposits 2	25.7%	6.1%	25.7%	13.2%	2 3	3 2 2	0	a1
Senior unsecured bank debt 2	25.7%	6.1%	13.2%	6.1%	2 1	1 2 2	0	a1
Junior canior unsecured bank debt	61%	1 1%	6.1%	1 1%	Λ (0 0	Λ	23

Junior senior unsecured bank debt

6.1%

4.4%

6.1%

4.4%

0

0

a3

Dated subordinated bank debt	4.4%	3.1%	4.4%	3.1%	-1	-1	-1	-1	0	baa1
Non-cumulative bank preference shares	3.1%	3.0%	3.1%	3.0%	-1	-1	-1	-1	-2	baa3

INSTRUMENT CLASS	LOSS GIVEN FAILURE NOTCHING	ADDITIONAL G NOTCHING R	PRELIMINARY ATING ASSESSMENT	GOVERNMENT SUPPORT NOTCHING	LOCAL CURRENCY RATING	FOREIGN CURRENCY RATING
Counterparty Risk Rating	3	0	aa3	-	Aa3	Aa3
Counterparty Risk Assessment	3	0	aa3 (cr)	-	Aa3(cr)	
Deposits	2	0	a1	-	A1	A1
Senior unsecured bank debt	2	0	a1	-	A1	A1
Junior senior unsecured bank debt	0	0	a3	-	A3	
Dated subordinated bank debt	-1	0	baa1	-	Baa1	
Non-cumulative bank preference shares	-1	-2	baa3	-	Baa3 (hyb)	

^[1] Where dashes are shown for a particular factor (or sub-factor), the score is based on non-public information. Source: Moody's Ratings

Ratings

Exhibit 8

Category	Moody's Rating
BANQUE FEDERATIVE DU CREDIT MUTUEL	
Outlook	Stable
Counterparty Risk Rating	Aa3/P-1
Bank Deposits	A1/P-1
Baseline Credit Assessment	a3
Adjusted Baseline Credit Assessment	a3
Counterparty Risk Assessment	Aa3(cr)/P-1(cr)
Senior Unsecured	A1
Junior Senior Unsecured -Dom Curr	A3
Junior Senior Unsecured MTN -Dom Curr	(P)A3
Subordinate -Dom Curr	Baa1
Pref. Stock Non-cumulative -Dom Curr	Baa3 (hyb)
Commercial Paper -Dom Curr	P-1
Other Short Term	(P)P-1
CREDIT INDUSTRIEL ET COMMERCIAL	
Outlook	Stable
Counterparty Risk Rating	Aa3/P-1
Bank Deposits	A1/P-1
Baseline Credit Assessment	baa1
Adjusted Baseline Credit Assessment	a3
Counterparty Risk Assessment	Aa3(cr)/P-1(cr)
Senior Unsecured	A1
Subordinate MTN	(P)Baa1
Commercial Paper -Dom Curr	P-1
Other Short Term	(P)P-1
CREDIT INDUSTRIEL ET COMMERCIAL, NEW YORK BR	
Commercial Paper	P-1
Source: Moody's Ratings	

Endnotes

- 1 The bank ratings shown in this report are the bank's deposit rating, senior unsecured debt/issuer rating (where available) and the BCA.
- 2 European Banking Authority (EBA) Risk Dashboard, Q2 2024.
- 3 EBA Risk Dashboard, Q2 2024
- 4 Growth and inflation converging to steady state as economic expansion persists, August 2024.
- 5 Including a 4.5% Pillar 1 requirement, a 1% CET1 Pillar 2 requirement, a 2.5% capital conservation buffer and a 0.9% countercyclical buffer. The other systemically important institution (O-SII) buffer is set at the GCM level only (0.5%).
- 6 According to the EU's Capital Requirement Directive IV and Capital Requirement Regulation, the exposure of bancassurers' insurance activities is reflected in their RWA with a weight of 250%. This results in a higher solvency ratio than if the capital allocated to insurance activities were to be fully deducted from the bank's capital base.
- 7 The bank's TCE leverage ratio is lower than the regulatory Tier 1 leverage ratio because, in line with the European Commission's Delegated Act of 10 October 2014, French bancassurers only include their investments in their insurance subsidiaries instead of total business-related assets in the denominator of the regulatory leverage ratio. Our TCE leverage ratio is based on the bancassurer's total assets, which results in a lower ratio.
- 8 EBA Risk Dashboard, Q2 2024.
- 9 EBA Risk Dashboard, Q2 2024

© 2024 Moody's Corporation, Moody's Investors Service, Inc., Moody's Analytics, Inc. and/or their licensors and affiliates (collectively, "MOODY'S"). All rights reserved. CREDIT RATINGS ISSUED BY MOODY'S CREDIT RATINGS AFFILIATES ARE THEIR CURRENT OPINIONS OF THE RELATIVE FUTURE CREDIT RISK OF ENTITIES, CREDIT COMMITMENTS, OR DEBT OR DEBT-LIKE SECURITIES, AND MATERIALS, PRODUCTS, SERVICES AND INFORMATION PUBLISHED OR OTHERWISE MADE AVAILABLE BY MOODY'S (COLLECTIVELY, "MATERIALS") MAY INCLUDE SUCH CURRENT OPINIONS. MOODY'S DEFINES CREDIT RISK AS THE RISK THAT AN ENTITY MAY NOT MEET ITS CONTRACTUAL FINANCIAL OBLIGATIONS AS THEY COME DUE AND ANY ESTIMATED FINANCIAL LOSS IN THE EVENT OF DEFAULT OR IMPAIRMENT. SEE APPLICABLE MOODY'S RATING SYMBOLS AND DEFINITIONS PUBLICATION FOR INFORMATION ON THE TYPES OF CONTRACTUAL FINANCIAL OBLIGATIONS ADDRESSED BY MOODY'S CREDIT RATINGS. CREDIT RATINGS DO NOT ADDRESS ANY OTHER RISK, INCLUDING BUT NOT LIMITED TO: LIQUIDITY RISK, MARKET VALUE RISK, OR PRICE VOLATILITY. CREDIT RATINGS, NON-CREDIT ASSESSMENTS ("ASSESSMENTS"), AND OTHER OPINIONS INCLUDED IN MOODY'S MATERIALS ARE NOT STATEMENTS OF CURRENT OR HISTORICAL FACT. MOODY'S MATERIALS MAY ALSO INCLUDE QUANTITATIVE MODEL-BASED ESTIMATES OF CREDIT RISK AND RELATED OPINIONS OR COMMENTARY PUBLISHED BY MOODY'S ANALYTICS, INC. AND/OR ITS AFFILIATES. MOODY'S CREDIT RATINGS, ASSESSMENTS, OTHER OPINIONS AND MATERIALS DO NOT CONSTITUTE OR PROVIDE INVESTMENT OR FINANCIAL ADVICE, AND MOODY'S CREDIT RATINGS, ASSESSMENTS, OTHER OPINIONS AND MATERIALS ARE NOT AND DO NOT PROVIDE RECOMMENDATIONS TO PURCHASE, SELL, OR HOLD PARTICULAR SECURITIES. MOODY'S CREDIT RATINGS, ASSESSMENTS, OTHER OPINIONS AND MATERIALS DO NOT COMMENT ON THE SUITABILITY OF AN INVESTMENT FOR ANY PARTICULAR INVESTOR. MOODY'S ISSUES ITS CREDIT RATINGS, ASSESSMENTS AND OTHER OPINIONS AND PUBLISHES OR OTHERWISE MAKES AVAILABLE ITS MATERIALS WITH THE EXPECTATION AND UNDERSTANDING THAT EACH INVESTOR WILL, WITH DUE CARE, MAKE ITS OWN STUDY AND EVALUATION OF EACH SECURITY THAT IS UNDER CONSIDERATION FOR PURCHASE, HOLDING, OR SALE.

MOODY'S CREDIT RATINGS, ASSESSMENTS, OTHER OPINIONS, AND MATERIALS ARE NOT INTENDED FOR USE BY RETAIL INVESTORS AND IT WOULD BE RECKLESS AND INAPPROPRIATE FOR RETAIL INVESTORS TO USE MOODY'S CREDIT RATINGS, ASSESSMENTS, OTHER OPINIONS OR MATERIALS WHEN MAKING AN INVESTMENT DECISION. IF IN DOUBT YOU SHOULD CONTACT YOUR FINANCIAL OR OTHER PROFESSIONAL ADVISER.

ALL INFORMATION CONTAINED HEREIN IS PROTECTED BY LAW, INCLUDING BUT NOT LIMITED TO, COPYRIGHT LAW, AND NONE OF SUCH INFORMATION MAY BE COPIED OR OTHERWISE REPRODUCED, REPACKAGED, FURTHER TRANSMITTED, TRANSFERRED, DISSEMINATED, REDISTRIBUTED OR RESOLD, OR STORED FOR SUBSEQUENT USE FOR ANY SUCH PURPOSE, IN WHOLE OR IN PART, IN ANY FORM OR MANNER OR BY ANY MEANS WHATSOEVER, BY ANY PERSON WITHOUT MOODY'S PRIOR WRITTEN CONSENT. FOR CLARITY, NO INFORMATION CONTAINED HEREIN MAY BE USED TO DEVELOP, IMPROVE, TRAIN OR RETRAIN ANY SOFTWARE PROGRAM OR DATABASE, INCLUDING, BUT NOT LIMITED TO, FOR ANY ARTIFICIAL INTELLIGENCE, MACHINE LEARNING OR NATURAL LANGUAGE PROCESSING SOFTWARE, ALGORITHM, METHODOLOGY AND/OR MODEL.

MOODY'S CREDIT RATINGS, ASSESSMENTS, OTHER OPINIONS AND MATERIALS ARE NOT INTENDED FOR USE BY ANY PERSON AS A BENCHMARK AS THAT TERM IS DEFINED FOR REGULATORY PURPOSES AND MUST NOT BE USED IN ANY WAY THAT COULD RESULT IN THEM BEING CONSIDERED A BENCHMARK.

All information contained herein is obtained by MOODY'S from sources believed by it to be accurate and reliable. Because of the possibility of human or mechanical error as well as other factors, however, all information contained herein is provided "AS IS" without warranty of any kind. MOODY'S adopts all necessary measures so that the information it uses in assigning a credit rating is of sufficient quality and from sources MOODY'S considers to be reliable including, when appropriate, independent third-party sources. However, MOODY'S is not an auditor and cannot in every instance independently verify or validate information received in the credit rating process or in preparing its Materials.

To the extent permitted by law, MOODY'S and its directors, officers, employees, agents, representatives, licensors and suppliers disclaim liability to any person or entity for any indirect, special, consequential, or incidental losses or damages whatsoever arising from or in connection with the information contained herein or the use of or inability to use any such information, even if MOODY'S or any of its directors, officers, employees, agents, representatives, licensors or suppliers is advised in advance of the possibility of such losses or damages, including but not limited to: (a) any loss of present or prospective profits or (b) any loss or damage arising where the relevant financial instrument is not the subject of a particular credit rating assigned by MOODY'S.

To the extent permitted by law, MOODY'S and its directors, officers, employees, agents, representatives, licensors and suppliers disclaim liability for any direct or compensatory losses or damages caused to any person or entity, including but not limited to by any negligence (but excluding fraud, willful misconduct or any other type of liability that, for the avoidance of doubt, by law cannot be excluded) on the part of, or any contingency within or beyond the control of, MOODY'S or any of its directors, officers, employees, agents, representatives, licensors or suppliers, arising from or in connection with the information contained herein or the use of or inability to use any such information.

NO WARRANTY, EXPRESS OR IMPLIED, AS TO THE ACCURACY, TIMELINESS, COMPLETENESS, MERCHANTABILITY OR FITNESS FOR ANY PARTICULAR PURPOSE OF ANY CREDIT RATING, ASSESSMENT, OTHER OPINION OR INFORMATION IS GIVEN OR MADE BY MOODY'S IN ANY FORM OR MANNER WHATSOEVER.

Moody's Investors Service, Inc., a wholly-owned credit rating agency subsidiary of Moody's Corporation ("MCO"), hereby discloses that most issuers of debt securities (including corporate and municipal bonds, debentures, notes and commercial paper) and preferred stock rated by Moody's Investors Service, Inc. have, prior to assignment of any credit rating, agreed to pay to Moody's Investors Service, Inc. for credit ratings opinions and services rendered by it. MCO and Moody's Investors Service also maintain policies and procedures to address the independence of Moody's Investors Service credit ratings and credit rating processes. Information regarding certain affiliations that may exist between directors of MCO and rated entities, and between entities who hold credit ratings from Moody's Investors Service, Inc. and have also publicly reported to the SEC an ownership interest in MCO of more than 5%, is posted annually at www.moodys.com under the heading "Investor Relations — Corporate Governance — Charter Documents - Director and Shareholder Affiliation Policy"

Moody's SF Japan K.K., Moody's Local AR Agente de Calificación de Riesgo S.A., Moody's Local BR Agência de Classificação de Risco LTDA, Moody's Local MX S.A. de C.V, I.C.V., Moody's Local PE Clasificadora de Riesgo S.A., and Moody's Local PA Calificadora de Riesgo S.A. (collectively, the "Moody's Non-NRSRO CRAs") are all indirectly wholly-owned credit rating agency subsidiaries of MCO. None of the Moody's Non-NRSRO CRAs is a Nationally Recognized Statistical Rating Organization.

Additional terms for Australia only: Any publication into Australia of this document is pursuant to the Australian Financial Services License of MOODY'S affiliate, Moody's Investors Service Pty Limited ABN 61 003 399 657AFSL 336969 and/or Moody's Analytics Australia Pty Ltd ABN 94 105 136 972 AFSL 383569 (as applicable). This document is intended to be provided only to "wholesale clients" within the meaning of section 761G of the Corporations Act 2001. By continuing to access this document from within Australia, you represent to MOODY'S that you are, or are accessing the document as a representative of, a "wholesale client" and that neither you nor the entity you represent will directly or indirectly disseminate this document or its contents to "retail clients" within the meaning of section 761G of the Corporations Act 2001. MOODY'S credit rating is an opinion as to the creditworthiness of a debt obligation of the issuer, not on the equity securities of the issuer or any form of security that is available to retail investors.

Additional terms for India only: Moody's credit ratings, Assessments, other opinions and Materials are not intended to be and shall not be relied upon or used by any users located in India in relation to securities listed or proposed to be listed on Indian stock exchanges.

Additional terms with respect to Second Party Opinions (as defined in Moody's Investors Service Rating Symbols and Definitions): Please note that a Second Party Opinion ("SPO") is not a "credit rating". The issuance of SPOs is not a regulated activity in many jurisdictions, including Singapore. JAPAN: In Japan, development and provision of SPOs fall under the category of "Ancillary Businesses", not "Credit Rating Business", and are not subject to the regulations applicable to "Credit Rating Business" under the Financial Instruments and Exchange Act of Japan and its relevant regulation. PRC: Any SPO: (1) does not constitute a PRC Green Bond Assessment as defined under any relevant PRC laws or regulations; (2) cannot be included in any registration statement, offering circular, prospectus or any other documents submitted to the PRC regulatory authorities or otherwise used to satisfy any PRC regulatory disclosure requirement; and (3) cannot be used within the PRC for any regulatory purpose or for any other purpose which is not permitted under relevant PRC laws or regulations. For the purposes of this disclaimer, "PRC" refers to the mainland of the People's Republic of China, excluding Hong Kong, Macau and Taiwan.

REPORT NUMBER

1431809

CLIENT SERVICES

 Americas
 1-212-553-1653

 Asia Pacific
 852-3551-3077

 Japan
 81-3-5408-4100

 EMEA
 44-20-7772-5454